ETSITS 186 022-2 V4.1.1 (2015-10)



Core Network and Interoperability Testing (INT);
Communication Waiting (CW) using IP Multimedia (IM)
Core Network (CN) subsystem;
Conformance test specification (3GPP™ Release 10);
Part 2: Test Suite Structure and
Test Purposes (TSS&TP)

Reference RTS/INT-00123-2 Keywords CW, IMS, PICS, testing

ETSI

650 Route des Lucioles F-06921 Sophia Antipolis Cedex - FRANCE

Tel.: +33 4 92 94 42 00 Fax: +33 4 93 65 47 16

Siret N° 348 623 562 00017 - NAF 742 C Association à but non lucratif enregistrée à la Sous-Préfecture de Grasse (06) N° 7803/88

Important notice

The present document can be downloaded from: http://www.etsi.org/standards-search

The present document may be made available in electronic versions and/or in print. The content of any electronic and/or print versions of the present document shall not be modified without the prior written authorization of ETSI. In case of any existing or perceived difference in contents between such versions and/or in print, the only prevailing document is the print of the Portable Document Format (PDF) version kept on a specific network drive within ETSI Secretariat.

Users of the present document should be aware that the document may be subject to revision or change of status.

Information on the current status of this and other ETSI documents is available at

http://portal.etsi.org/tb/status/status.asp

If you find errors in the present document, please send your comment to one of the following services: https://portal.etsi.org/People/CommiteeSupportStaff.aspx

Copyright Notification

No part may be reproduced or utilized in any form or by any means, electronic or mechanical, including photocopying and microfilm except as authorized by written permission of ETSI.

The content of the PDF version shall not be modified without the written authorization of ETSI.

The copyright and the foregoing restriction extend to reproduction in all media.

© European Telecommunications Standards Institute 2015.
All rights reserved.

DECTTM, **PLUGTESTS**TM, **UMTS**TM and the ETSI logo are Trade Marks of ETSI registered for the benefit of its Members. **3GPP**TM and **LTE**TM are Trade Marks of ETSI registered for the benefit of its Members and of the 3GPP Organizational Partners.

GSM® and the GSM logo are Trade Marks registered and owned by the GSM Association.

Contents

Intell	ectual Property Rights	4
Forev	word	4
	al verbs terminology	
1	Scope	
2	References	
2.1	Normative references	
2.2	Informative references	
3	Definitions and abbreviations	6
3.1	Definitions	
3.2	Abbreviations	
4	Test Suite Structure (TSS) and Test configuration	6
4.1	Configuration	
5	Test Purposes (TP)	8
5.1	Introduction	
5.1.1	TP naming convention	8
5.1.2	Test strategy	8
5.2	TPs for Communication Waiting (CW)	8
5.2.1	Test purposes at the destination (user B) UE	8
5.2.2	Test purposes at the originating (user C) UE	15
5.2.3	Test purposes at the Application Server	16
5.3	Interaction with other supplementary services	
5.3.1	Communication diversion services (CDIV)	20
5.4	Test purposes for Service Configuration	23
Histo	ory	24

Intellectual Property Rights

IPRs essential or potentially essential to the present document may have been declared to ETSI. The information pertaining to these essential IPRs, if any, is publicly available for **ETSI members and non-members**, and can be found in ETSI SR 000 314: "Intellectual Property Rights (IPRs); Essential, or potentially Essential, IPRs notified to ETSI in respect of ETSI standards", which is available from the ETSI Secretariat. Latest updates are available on the ETSI Web server (http://ipr.etsi.org).

Pursuant to the ETSI IPR Policy, no investigation, including IPR searches, has been carried out by ETSI. No guarantee can be given as to the existence of other IPRs not referenced in ETSI SR 000 314 (or the updates on the ETSI Web server) which are, or may be, or may become, essential to the present document.

Foreword

This Technical Specification (TS) has been produced by ETSI Technical Committee Core Network and Interoperability Testing (INT).

The present document is part 2 of a multi-part deliverable covering the Conformance Test Specification of Communication Waiting (CW) using IP Multimedia (IM) Core Network (CN) subsystem, as identified below:

Part 1: "Protocol Implementation Conformance Statement (PICS)";

Part 2: "Test Suite Structure and Test Purposes (TSS&TP)".

Modal verbs terminology

In the present document "shall", "shall not", "should", "should not", "may", "need not", "will", "will not", "can" and "cannot" are to be interpreted as described in clause 3.2 of the <u>ETSI Drafting Rules</u> (Verbal forms for the expression of provisions).

"must" and "must not" are NOT allowed in ETSI deliverables except when used in direct citation.

1 Scope

The present document provides the Test Suite Structure (TSS) and Test Purposes (TP) for the test specifications for the Communication Waiting (CW) using IP Multimedia (IM) Core Network (CN) subsystem as specified in ETSI TS 124 615 [1] in compliance with the relevant requirements and in accordance with the relevant guidance given in ISO/IEC 9646-7 [4] and ETSI ETS 300 406 [5].

2 References

2.1 Normative references

References are either specific (identified by date of publication and/or edition number or version number) or non-specific. For specific references, only the cited version applies. For non-specific references, the latest version of the referenced document (including any amendments) applies.

Referenced documents which are not found to be publicly available in the expected location might be found at http://docbox.etsi.org/Reference.

NOTE: While any hyperlinks included in this clause were valid at the time of publication, ETSI cannot guarantee their long term validity.

The following referenced documents are necessary for the application of the present document.

[1]	ETSI TS 124 615 (V10.5.0) (01-2014): "Digital cellular telecommunications system (Phase 2+); Universal Mobile Telecommunications System (UMTS); LTE; Communication Waiting (CW) using IP Multimedia (IM) Core Network (CN) subsystem; Protocol Specification (3GPP TS 24.615 version 10.5.0 Release 10)".
[2]	ETSI TS 186 022-1: "Core Network and Interoperability Testing (INT); Communication Waiting (CW) using IP Multimedia (IM) Core Network (CN) subsystem; Conformance test specification (3GPP Release 10); Part 1: Protocol Implementation Conformance Statement (PICS)".

- [3] ISO/IEC 9646-1: "Information technology -- Open Systems Interconnection -- Conformance testing methodology and framework -- Part 1: General concepts".
- [4] ISO/IEC 9646-7: "Information technology -- Open Systems Interconnection -- Conformance testing methodology and framework -- Part 7: Implementation Conformance Statements".
- [5] ETSI ETS 300 406: "Methods for testing and Specification (MTS); Protocol and profile conformance testing specifications; Standardization methodology".

2.2 Informative references

References are either specific (identified by date of publication and/or edition number or version number) or non-specific. For specific references, only the cited version applies. For non-specific references, the latest version of the referenced document (including any amendments) applies.

NOTE: While any hyperlinks included in this clause were valid at the time of publication, ETSI cannot guarantee their long term validity.

The following referenced documents are not necessary for the application of the present document but they assist the user with regard to a particular subject area.

Not applicable.

3 Definitions and abbreviations

3.1 Definitions

For the purposes of the present document, the terms and definitions given in [1] and the following apply:

Implementation Under Test (IUT): Refer to ISO/IEC 9646-1 [3].

PICS proforma: Refer to ISO/IEC 9646-1 [3].

Point of Control and Observation: Refer to ISO/IEC 9646-1 [3].

Protocol Implementation Conformance Statement (PICS): Refer to ISO/IEC 9646-1 [3].

System Under Test (SUT): Refer to ISO/IEC 9646-1 [3].

Test Purpose (TP): Refer to ISO/IEC 9646-1 [3].

NOTE: This may contain additional information.

3.2 Abbreviations

For the purposes of the present document, the abbreviations given in [1] and the following apply:

AS Application Server CW Communication Waiting

ISC IP Multimedia Subsystem Service Control

IUT Implementation Under Test

SUT System Under Test UE User Equipment

4 Test Suite Structure (TSS) and Test configuration

4.1 Configuration

Table 4.1

CW			
	destination_UE		CW_U01_xxx
	originating_UE		CW_U02_xxx
	AS		CW_N01_xxx
	interaction	CDIV	CW_N02_xxx
	configuration		CW_N03_xxx

The scope of the present document is to test the signalling and procedural aspects of the stage 3 requirements as described in [1]. The stage 3 description respects the requirements to several network entities and also to requirements regarding to end devices. Therefore several interfaces (reference points) are addressed to satisfy the test of the different entities.

Therefore to test the appropriate entities the configurations below are applicable:

Testing of the Application Server: This entity is responsible to perform the service. Hence the ISC interface is the appropriate access point. Figure 4.1 points to this.

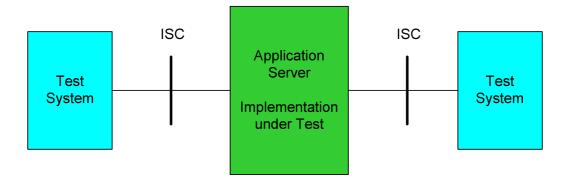


Figure 4.1: Applicable interface to test AS functionalities

If the ISC interface is not accessible it is also applicable to perform the test of the AS using any NNI (Mw, Mg, Mx) interface (consider figure 4.2). In case only the Gm interface is accessible this shall be used instead. In this case, be aware that the verification of several requirements is impeded.

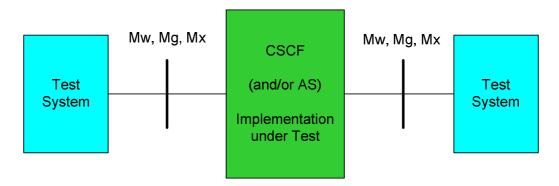


Figure 4.2: Applicable interfaces to test using the (generic) NNI interface

Figure 4.3 illustrates the usage of any NNI interface.

Testing of User Equipment: There are several requirements regarding to the end devices. Therefore a special configuration appears

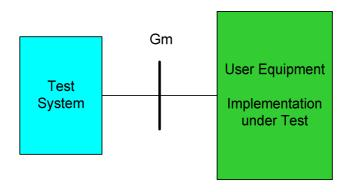


Figure 4.3: Applicable configuration to test the User Equipment

Selection expression

5 Test Purposes (TP)

5.1 Introduction

5.1.1 TP naming convention

TPs are numbered, starting at 001, within each group. Groups are organized according to the TSS. Additional references are added to identify the actual test suite and whether it applies to the network or the user (see table 5.1).

Table 5.1: TP identifier naming convention scheme

Identifier: <ss> <iut><group> <nnn> <ss> supplementary service: e.g. "CW" type of IUT: U User - equipment <iut> Ν Network 2 digit field representing group reference according to TSS <group> group <nnn> sequential number (001-999)

5.1.2 Test strategy

TSS

As the base standard ETSI TS 124 615 [1] contains no explicit requirements for testing, the TPs were generated as a result of an analysis of the base standard and the PICS specification ETSI TS 186 022-1 [2]. The criteria applied include the following:

Reference

• whether or not a test case can be built from the TP is not considered.

5.2 TPs for Communication Waiting (CW)

5.2.1 Test purposes at the destination (user B) UE

TP

CW/destination_UE	CW_U01_001	4.5.5.3.2/[1]	PICS 4.1/1 AND PICS 4.2/4
Test purpose The terminating User Equipment	applies the Communication Waitir	g indication to the ι	
Ensure that the user B User Equi	oment is able to notify the user tha	at the communicatio	n establishment is waiting.
Preconditions:			
SIP header values: INVITE: MIME body			
Content-Type: application/vnd.3g	pp.cw+xml		
Content_Disposition: 3gpp-alternation			
MIME XML			
ims-cw xmlns="urn:3gpp:ns:c	w:1.0"		
communication-waiting-ind			
Comments:			
Test System		User Equi	pment
	Establish a confirmed con	nmunication	
INVITE	→		
100 Trying	←		
180 Ringing	←		
	Indicate Communication Wai	ting to the user	
	Apply post test ro	utine	

TSS	TP	Reference	Selection expression
CW/destination_UE	CW_U01_002	4.5.5.3.2/[1]	PICS 4.1/1 AND
		1	PICS 4 2/4

The terminating User Equipment sends a 180 Ringing if UDUB does not apply.

Ensure that the user B User Equipment is able to send a 180 Ringing if the terminal is not User determined User Busy.

Preconditions:

SIP header values: INVITE: MIME body

Content-Type: application/vnd.3gpp.cw+xml Content_Disposition: 3gpp-alternative-service

MIME XML

ims-cw xmlns="urn:3gpp:ns:cw:1.0" communication-waiting-indication

Comments:

Test System User Equipment

Establish a confirmed communication

INVITE
100 Trying
180 Ringing

Apply post test routine

TSS	TP	Reference	Selection expression
CW/destination_UE	CW_U01_003	4.5.5.3.2/[1]	PICS 4.1/1 AND
			PICS 4.2/3 AND
			PICS 4.2/4

Test purpose

The terminating User Equipment sends a 180 Ringing if UDUB does not apply. A Communication Waiting indication is contained in the 180.

Ensure that the user B User Equipment is able to send a 180 Ringing if the terminal is not User determined User Busy. Ensure that Communication Waiting is contained in the Alert-Info header and the value is <urn:alert:service:call-waiting>.

Preconditions:

SIP header values: INVITE: MIME body

Content-Type: application/vnd.3gpp.cw+xml Content_Disposition: 3gpp-alternative-service

MIME XML

ims-cw xmlns="urn:3gpp:ns:cw:1.0" communication-waiting-indication

180 Ringing Alert-Info: <urn:alert:service:call-waiting>

Comments:

Test System User Equipment

Establish a confirmed communication

INVITE

100 Trying

180 Ringing Alert-Info:
<ur>
<ur>
<ur>
<ur>
vurn:alert:service:call-waiting>
</ur>

TSS	TP	Reference	Selection expression
CW/destination_UE	CW_U01_004	4.5.5.3.2/[1]	PICS 4.1/1 AND
			PICS 4 2/3

The terminating User Equipment is able to send a Communication Waiting indication in a 180 response.

Ensure that the user B User Equipment is able accept a waiting communication and sends a Communication Waiting indication I the 180 Ringing response. An Alert-Info header is contained in the 180 and the value is <urn:alert:service:call-waiting>.

Preconditions:

SIP header values:

180 Ringing Alert-Info: <urn:alert:service:call-waiting>

Comments:

Test System User Equipment

Establish a confirmed communication

INVITE
100 Trying
180 Ringing Alert-Info:
<ur>
<ur>
<ur>
<ur>
<ur>
<ur>
verify
</ti>

Apply post test routine

TSS	TP	Reference	Selection expression
CW/destination_UE	CW_U01_005	4.5.5.3.3/[1]	PICS 4.1/1 AND
			PICS 4.2/4 AND
			PICS 4.2/5

Test purpose

The terminating User Equipment starts timer T_{AS-CW} and the timer is expired.

Ensure that the user B User Equipment is able starts timer T_{AS-CW}.

If the timer is expired, the User Equipment stops the Communication Waiting to the user.

Preconditions:

SIP header values: INVITE: MIME body

Content-Type: application/vnd.3gpp.cw+xml Content_Disposition: 3gpp-alternative-service

MIME XML

ims-cw xmlns="urn:3gpp:ns:cw:1.0" communication-waiting-indication

Comments:

Test System User Equipment

Establish a confirmed communication

INVITE →
100 Trying ←
180 Ringing ←

Start timer T_{UE-CW}

Timeout Tue-cw

480 Temporarily Unavailable ACK

→

TSS	TP	Reference	Selection expression
CW/destination_UE	CW_U01_006	4.5.5.3.2/[1]	PICS 4.1/1 AND
			NOT PICS 4 2/4

The terminating User Equipment sends a 415 Unsupported Media Type if the received INVITE contains a XML CW MIME attachment indicating CW

Ensure that the user B User Equipment is able to send a 415 Unsupported Media Type if the User Equipment does not support the CW XML MIME attachment indicating Communication Waiting.

Preconditions:

SIP header values: INVITE: MIME body

Content-Type: application/vnd.3gpp.cw+xml Content_Disposition: 3gpp-alternative-service

MIME XML

ims-cw xmlns="urn:3gpp:ns:cw:1.0" communication-waiting-indication

Comments:

Test System User Equipment

Establish a confirmed communication

INVITE
415 Unsupported Media Type
ACK

ACK

TSS	TP	Reference	Selection expression
CW/destination_UE	CW_U01_007	4.5.5.3.3/[1]	PICS 4.1/1 AND
			PICS 4.2/4

Test purpose

The terminating User Equipment holds current communication and accepts the waiting call.

Ensure that the user B User Equipment is able set the current active communication on hold and accepts the waiting communication. After the communication with the previous waiting communication is active, the CW indication is stopped.

Preconditions:

SIP header values: INVITE: MIME body

Content-Type: application/vnd.3gpp.cw+xml Content_Disposition: 3gpp-alternative-service

MIME XML

ims-cw xmlns="urn:3gpp:ns:cw:1.0" communication-waiting-indication

Comments:

Test System User Equipment

Establish a confirmed communication (1)

INVITE (2)

100 Trying

180 Ringing (2)

INVITE (1, sendonly)

200 OK INVITE (1, recvonly)

→

ACK ←

200 OK INVITE (2) ← ACK →

TSS	TP	Reference	Selection expression
CW/destination_UE	CW_U01_008	4.5.5.3.3/[1]	PICS 4.1/1 AND
			PICS 4 2/4

The terminating User Equipment is able to release current communication and accepts the waiting call.

Ensure that the user B User Equipment is able release the current active communication and accepts the waiting communication. After the communication with the previous waiting communication is active, the CW indication to the user is stopped.

Preconditions:

SIP header values:

INVITE: MIME body

Content-Type: application/vnd.3gpp.cw+xml Content_Disposition: 3gpp-alternative-service

MIME XML

ims-cw xmlns="urn:3gpp:ns:cw:1.0" communication-waiting-indication

_		 	
			its:
\sim	-		LJ.

Test System User Equipment

Establish a confirmed communication (1)

INVITE (2)

100 Trying

180 Ringing (2)

BYE (1)

200 OK BYE (1)

200 OK INVITE (2)

ACK

→

TSS	TP	Reference	Selection expression
CW/destination_UE	CW_U01_009	4.5.5.3.3/[1]	PICS 4.1/1 AND
			PICS 4.2/4

The terminating User Equipment is able to accept the waiting call after the current active communication is released by the User A.

Ensure that the user B User Equipment is able to accept the waiting communication after the remote active user (user A) released the active communication. After the communication with the previous waiting communication is active, the CW indication to the user is stopped.

Preconditions:

SIP header values: INVITE: MIME body

Content-Type: application/vnd.3gpp.cw+xml Content_Disposition: 3gpp-alternative-service

MIME XML

ims-cw xmlns="urn:3gpp:ns:cw:1.0" communication-waiting-indication

communication-waiting-indicat	יח
Comments:	Haan Freedomant
Test System	User Equipment
	stablish a confirmed communication (1)
INVITE (2)	→
100 Trying	←
180 Ringing (2)	←
BYE (1)	→
200 OK BYE (1)	←
200 OK INVITE (2)	←
ACK	`

TSS	TP	Reference	Selection expression
CW/destination_UE	CW_U01_010	4.5.5.3.3/[1]	PICS 4.1/1 AND
			PICS 4 2/4

The terminating User Equipment is able to accept the waiting call after the current active communication is released by the User C.

Ensure that the user B User Equipment is able apply the terminating UE procedures upon receipt of BYE from user C. After the communication with the previous waiting communication is released, the CW indication to the user is stopped.

Preconditions:

SIP header values: INVITE: MIME body

Content-Type: application/ vnd.3gpp.cw+xml Content_Disposition: 3gpp-alternative-service

MIME XML

ims-cw xmlns="urn:3gpp:ns:cw:1.0"

communication-waiting-indication	1	
Comments: Test System	User Equipment	
Es	stablish a confirmed communication (1)	
INVITE (2) 100 Trying 180 Ringing (2)	→ ← ←	
CASE A BYE (2) 200 OK BYE (2) 487 Request Terminated ACK	→ ← ← →	
CASE B CANCEL (2) 200 OK CANCEL (2) 487 Request Terminated ACK	→ ← ← →	
	Apply post test routine	

TSS	TP	Reference	Selection expression
CW/destination_UE	CW_U01_005	4.5.5.3.3/[1]	PICS 4.1/1 AND
			PICS 4.2/4 AND
			PICS 4.2/5

The terminating User Equipment starts timer T_{AS-CW} and the timer is expired the value us used from the Expires header in the received INVITE.

Ensure that the user B User Equipment is able starts timer T_{AS-CW}. The value is used from the Expires header in the received INVITE indicating Communication Waiting.

If the timer is expired, the User Equipment stops the Communication Waiting to the user.

Preconditions:

SIP header values: INVITE: MIME body

Content-Type: application/vnd.3gpp.cw+xml Content_Disposition: 3gpp-alternative-service

MIME XMI

ims-cw xmlns="urn:3gpp:ns:cw:1.0" communication-waiting-indication

Comments:

Test System User Equipment

Establish a confirmed communication

INVITE →
100 Trying ←
180 Ringing ←

Start timer TUE-CW

Timeout T_{UE-CW}

480 Temporarily Unavailable ACK

→

Apply post test routine

5.2.2 Test purposes at the originating (user C) UE

TSS	TP	CW reference	Selection expression
CW/originating_UE	CW_U02_001	4.5.2.10/[1]	PICS 4.1/1 AND
			PICS 4.2/2

Test purpose

The originating user receives the Communication waiting indication.

Ensure that the originating user equipment has the ability to receive the "communication is waiting" indication in the Alert-Info header value <urn:alert:service:call-waiting>.

Ensure that this notification is reported to the user.

Preconditions:

SIP header values:

180 Ringing Alert-Info: <urn:alert:service:call-waiting>

Comments:

User Equipment Test System

← INVITE

→ 100 Trying

→ 100 Trying
→ 180 Ringing

5.2.3 Test purposes at the Application Server

TSS	TP	Reference	Selection expression
CW/AS	CW_N01_001	4.5.5.2/[1]	PICS 4.1/2 AND
			PICS 4.3/2

Test purpose

CW indication determined by approaching NDUB condition. The indication for CW is sent to the terminating user.

Ensure that on receipt of an INVITE request that fulfils the approaching NDUB condition for user B the AS determines that a Communication Waiting condition has occurred. The As sends an INVITE request to the served user. Ensure that the INVITE contains:

- a MIME body with the "communication-waiting-indication" element contained in the "ims-cw" root element; and
- the Content-Type header field is set to "application/vnd.3gpp.cw+xml".

The 180 Ringing sent to the originating user may insert an Alert-Info header indicating Communication Waiting by value <urn:alert:service:call-waiting>

Preconditions: Terminating user subscribes to the CW simulation service

SIP header values: INVITE: MIME body

Content-Type: application/vnd.3gpp.cw+xml

MIME XMĹ

ims-cw xmlns="urn:3gpp:ns:cw:1.0" communication-waiting-indication

180 Ringing: possible Alert-Info: <urn:alert:service:call-waiting>

Comments:

 Test System (ISC)
 AS
 Test System (ISC)

 INVITE
 →
 INVITE

 100 Trying
 ←
 ←
 100 Trying

 180 Ringing
 ←
 180 Ringing

Apply post test routine

TSS	TP	Reference	Selection expression
CW/AS	CW_N01_002	4.5.5.2/[1]	PICS 4.1/2 AND
			PICS 4.3/2 AND
			PICS 4.3/3

Test purpose

CW indication determined by approaching NDUB condition. The AS applies an announcement to the originating user.

Ensure that on receipt of an INVITE request that fulfils the approaching NDUB condition for user B the AS determines that a Communication Waiting condition has occurred. The As sends an INVITE request to the served user. Ensure that the INVITE contains:

- a MIME body with the "communication-waiting-indication" element contained in the "ims-cw" root element; and
- the Content-Type header field is set to "application/vnd.3gpp.cw+xml".

Ensure that an announcement is applied to the originating user. The 180 Ringing sent to the originating user may insert an Alert-Info header indicating Communication Waiting by value <urn:alert:service:call-waiting>

Preconditions: Terminating user subscribes to the CW simulation service

SIP header values: INVITE: MIME body

Content-Type: application/vnd.3gpp.cw+xml

MIME XMĹ

ims-cw xmlns="urn:3gpp:ns:cw:1.0" communication-waiting-indication

180 Ringing: possible Alert-Info: <urn:alert:service:call-waiting>

Comments:

 Test System (ISC)
 AS
 Test System (ISC)

 INVITE
 →
 INVITE

 100 Trying
 ←
 ←
 100 Trying

 180 Ringing
 ←
 180 Ringing

Apply announcement to originating user

TSS	TP	Reference	Selection expression
CW/AS	CW_N01_003	4.5.5.2/[1]	PICS 4.1/2 AND
			PICS 4.3/2

CW indication determined by approaching NDUB condition. Call establishment unsuccessful due to the terminating User Equipment do not support the CW indication in the received INVITE.

Ensure that on receipt of an INVITE request that fulfils the approaching NDUB condition for user B the AS determines that a Communication Waiting condition has occurred. The As sends an INVITE request to the served user. Ensure that the INVITE contains:

- a MIME body with the "communication-waiting-indication" element contained in the "ims-cw" root element; and
- the Content-Type header field is set to "application/vnd.3gpp.cw+xml"; and

If a 415 Unsupported Media Type final response is received from the terminating user, a 486 Busy Here is sent to the originating user.

Preconditions: Terminating user subscribes to the CW simulation service

SIP header values:

INVITE: MIME body

Content-Type: application/ vnd.3gpp.cw+xml

MIME XML

ims-cw xmlns="urn:3gpp:ns:cw:1.0" communication-waiting-indication

Comments:

Comments.				
Test System (ISC)	AS		Test System (ISC)	
INVITE	→	→	INVITE	
486 Busy Here	←	←	415 Unsupported Media Type	
ACK	→	→	ACK	

TSS	TP	Reference	Selection expression
CW/AS	CW_N01_004	4.5.5.2/[1]	PICS 4.1/2 AND
			PICS 4.3/1

Test purpose

CW indication determined by receiving a 180 (Ringing) response with a Alert-Info header field set to "urn:alert:service:call-waiting".

Ensure that on receipt of a 180 (Ringing) response with an Alert-Info header field set to "urn:alert:service:call-waiting" Communication Waiting is determined. Ensure that the 180 Ringing is passed to the originating user.

Preconditions:

SIP header values:

180 Ringing: Alert-Info: <urn:alert:service:call-waiting>

Comments:

 Test System (ISC)
 AS
 Test System (ISC)

 INVITE
 →
 INVITE

 100 Trying
 ←
 ←
 100 Trying

 180 Ringing
 ←
 180 Ringing

TSS	TP	Reference	Selection expression
CW/AS	CW_N01_005	4.5.5.2/[1]	PICS 4.1/2 AND
		1	PICS 4 3/3

CW indication determined by receiving a 180 (Ringing) response with a Alert-Info header field set to "urn:alert:service:call-waiting". An announcement is applied to the originating user.

Ensure that on receipt of a 180 (Ringing) response with an Alert-Info header field set to "urn:alert:service:call-waiting" Communication Waiting is determined. Ensure that an announcement is applied to the originating user. Ensure that the 180 Ringing is passed to the originating user.

Preconditions:

SIP header values:

180 Ringing: Alert-Info: <urn:alert:service:call-waiting>

Comments:

Test System (ISC) AS Test System (ISC)

INVITE

100 Trying

← 100 Trying

180 Ringing

Apply announcement to originating user

Apply post test routine

TSS	TP	Reference	Selection expression
CW/AS	CW_N01_006	4.5.5.2/[1]	PICS 4.1/2 AND
			PICS 4.3/1 AND
			PICS 4.3/4

Test purpose

CW indication determined by receiving a 180 (Ringing) response with an Alert-Info header field set to "urn:alert:service:call-waiting". The T_{AS-CW} timer expires.

Ensure that on receipt of a 180 (Ringing) response with an Alert-Info header field set to "urn:alert:service:call-waiting" Communication Waiting is determined. Ensure that the 180 Ringing is passed to the originating user.

Preconditions:

SIP header values:

180 Ringing: Alert-Info: <urn:alert:service:call-waiting> **480 Temporarily unavailable**: Reason: SIP;cause=408

Comments:

Test System (ISC)	AS	_	Test System (ISC)	
100 Trying		÷	100 Trying	
180 Ringing		←	180 Ringing	
	Start timer T _{AS-CW}			
	T _{AS-CW} expired			
480 Temporarily unavailable ←		→	CANCEL	ĺ
ACK →		(200 OK CANCEL	
		←	487 Request Terminated ACK	

TSS	TP	Reference	Selection expression
CW/AS	CW_N01_007	4.5.5.2/[1]	PICS 4.1/2 AND
			PICS 4.3/2

CW indication determined by receiving a 486 (Busy here) response with a 370 Warning header field set to "insufficient bandwidth".

Ensure that on receipt of a 486 (Busy here) response with a Warning header field set to 370 indicating "insufficient bandwidth" Communication Waiting is determined. Ensure that the 180 Ringing containing an Alert-Info: header set to urn:alert:service:call-waiting is sent to the originating user.

Preconditions:

SIP header values:

INVITE 2: MIME body

Content-Type: application/ vnd.3gpp.cw+xml

MIME XML

ims-cw xmlns="urn:3gpp:ns:cw:1.0" communication-waiting-indication

486 Busy here: Warning: 370; "insufficient bandwidth" **180 Ringing 2**: Alert-Info: <urn:alert:service:call-waiting>

Comments:

Test System (ISC)

INVITE

→ INVITE 1

100 Trying

← 100 Trying

← 486 (Busy here)

→ ACK

INVITE 2

← 100 Trying

180 Ringing 2

← 180 Ringing 1

TSS	TP	Reference	Selection expression
CW/AS	CW_N01_001	4.5.5.2/[1]	PICS 4.1/2 AND
			PICS 4.3/4 AND
			PICS 4.3/7

Apply post test routine

Test purpose

CW indication determined by approaching NDUB condition. The network includes an Expires header in the INVITE

Ensure that on receipt of an INVITE request that fulfils the approaching NDUB condition for user B the AS determines that a Communication Waiting condition has occurred. The As sends an INVITE request to the served user. Ensure that the INVITE contains an Expires header set to the value of the Tas-cw timer.

Preconditions: Terminating user subscribes to the CW simulation service

SIP header values:

INVITE:

Expires: <T_{AS-CW}>

Comments: Test System (ISC)

 Test System (ISC)
 AS
 Test System (ISC)

 INVITE
 →
 INVITE

 100 Trying
 ←
 ←
 100 Trying

 180 Ringing
 ←
 180 Ringing

TSS	TF	,	Reference	Selection expression
CW/AS	CV	V_N01_007	4.5.5.2/[1]	PICS 4.1/2 AND
				PICS 4.3/2 AND
				PICS 4.3/4 AND
				PICS 4.3/7
Test purpose				
CW indication determined by receiving a INVITE	486 (Busy	here) response	The network include	des an Expires header in the
Ensure that on receipt of a 486 (Busy he bandwidth" Communication Waiting is dethe INVITE contains an Expires header s	etermined. T	he As sends a	n INVITE request to	
Preconditions:		,,,,,,		
SIP header values:				
INVITE 2:				
Expires: <t<sub>AS-CW></t<sub>				
Expires: <t<sub>AS-CW></t<sub>		AS	Test Syste	m (ISC)
Expires: <t<sub>AS-CW> Comments:</t<sub>	→	AS	Test Syste → INVITE 1	m (ISC)
Expires: <t<sub>AS-CW> Comments: Test System (ISC)</t<sub>	→	AS	•	m (ISC)
Expires: <t<sub>AS-CW> Comments: Test System (ISC) INVITE</t<sub>		AS	→ INVITE 1	,

Apply post test routine

INVITE 2 100 Trying

180 Ringing 1

5.3 Interaction with other supplementary services

5.3.1 Communication diversion services (CDIV)

180 Ringing 2

TSS	TP	CW reference	Selection expression
CW/interaction/CDIV	CW_N02_001	4.6.8.1/[1]	PICS 4.1/2 AND
			PICS 4.3/6
Test purpose			
A Communication diversion activation	n is successful while a commu	ınication is waiting	
Ensure that communication forwardin	g unconditional supplementar	ry service can be activ	ated while a communication is
waiting.			
Preconditions: Configuration of simu	ulation services via Ut interfac	e is applicable	
SIP header values:			
HTTP PUT			
<simservs< td=""><td></td><td></td><td></td></simservs<>			

TSS CW reference ΤP Selection expression CW/interaction/CDIV CW N02 002 4.6.8.1/[1] PICS 4.1/2

Test purpose

A forwarded communication can invoke the CW service

Ensure that a forwarded communication (CFU) can invoke the CW service.

Preconditions: Configuration of simulation services via Ut interface is applicable

SIP header values:

INVITE; History-Info header

<sip:URI any (PIXIT);index=1,

<sip:URI CW served user: cause=302>:index=1.1

180 Ringing Alert-Info: <urn:alert:service:call-waiting>

Comments:

Test System AS CW AS CDIV Test System

Establish a confirmed communication (SIP, Gm)

INVITE → INVITE **←** 180 Ringing 4 ← 180 Ringing (2)

Apply post test routine

TSS ΤP CW reference Selection expression CW/interaction/CDIV CW_N02_003 4.6.8.3/[1] PICS 4.1/2

Test purpose

A waiting communication can be forwarded no reply.

Ensure that if user B has activated the communication forwarding no reply service, then a waiting communication shall still be offered Ensure that waiting communication is able to be forwarded on no reply when the CFNR timer expires. The communication waiting ceases.

Preconditions: Communication forwarding no reply supplementary service is activated

SIP header values:

180 Ringing Alert-Info: <urn:alert:service:call-waiting>

C	0	n	۱r	n	e	nt	S	:
_				_				

Test System	AS	CW	AS CDIV		Test System
	Es	tablish a confir	med communicati	ion (1)	•
INVITE	→	→			→ INVITE (2)
180 Ringing	←	(← 180 Ringing (2)
			CANCEL (2)	→	→ CANCEL (2)
		20	OK CANCEL (2)	←	← 200 OK CANCEL (2)
			487 (2)	←	← 487 (2)
			ACK (2)	→	→ ACK (2)
			INVITE (3)	→	→ INVITE (3)
180 Ringing	←		180 Ringing	←	← 180 Ringing
		Apply po	st test routine		

TSS	TP	CW reference	Selection expression
CW/interaction/CDIV	CW N02 004	4.6.8.3/[1]	PICS 4.1/2

Test purpose

A forwarded no reply communication invokes the CW supplementary service.

Ensure that forwarded communication invokes the call waiting communication. The "communication is waiting" indication is sent in the 180 Ringing response. Ensure that an active communication is successful after the current communication is terminated.

Preconditions:

SIP header values:

INVITE: History-Info: <sip: URI any (PIXIT);index=1,

<sip: URI CW served user; cause=408;>;index=1.1

180 Ringing Alert-Info: <urn:alert:service:call-waiting>

Comments:

Test System AS CW **AS CDIV Test System**

Establish a confirmed communication (SIP, Gm)

INVITE **→** → INVITE **→**

← 180 Ringing **←** ← 180 Ringing (2)

TSS	TP		CW reference	Selection expression			
CW/interaction/CDIV	CV	/_N02_005	4.6.8.5/[1]	PICS 4.1/2			
Test purpose							
A waiting communication	can be deflected.						
Ensure that when receiving the communication waiting indication, user B can invoke the communication deflection							
service.							
Preconditions: Commur	nication forwarding no reply	supplementar	service is activated				
SIP header values:							
180 Ringing Alert-Info: <urn:alert:service:call-waiting></urn:alert:service:call-waiting>							
Comments:							
Test System	AS CW	AS	CDIV	Test System			
Establish a confirmed communication (1)							

Establish a confirmed communication (1)

INVITE

→ → INVITE (2)

← 180 Ringing (2)

302 Moved Temporarily ← 302 Moved Temporarily

ACK → ACK

INVITE (3) → INVITE (3)

+ 180 Ringing ← 180 Ringing

TSS
CW/interaction/CDIV

CW_N02_006

CW_N02_006

CW reference 4.6.8.5/[1]

CW reference 4.6.8.5/[1]

PICS 4.1/2 AND
PICS 4.3/5 AND
PICS 4.3/4

Apply post test routine

Test purpose

A deflected communication invokes the CW supplementary service.

Ensure that forwarded communication invokes the call waiting communication. The "communication is waiting" indication is sent in the 180 Ringing response. Ensure that an active communication is successful after the current communication is terminated.

Preconditions:

SIP header values:

INVITE: History-Info: <sip: URI any (PIXIT);index=1,

<sip: URI CW served user; cause=480;>;index=1.1

180 Ringing Alert-Info: <urn:alert:service:call-waiting>

Comments:

Test System AS CW AS CDIV Test System

Establish a confirmed communication (SIP, Gm)

INVITE → → INVITE

180 Ringing ← ← ← 180 Ringing (2)

Test purposes for Service Configuration 5.4

TSS	TP	CW reference	Selection expression
CW/int	CW_N03_001	4.8/[1]	PICS 4.1/2 AND
			PICS 4.3/6
Test purpose	·		
Communication Waiting can succe	essful activated using Ut interface) .	
Ensure that Communication Waitir			ent to the XCAP server.
Preconditions: Configuration of s	imulation services via Ut interfac	e is applicable	
SIP header values:			
HTTP PUT			
<pre><?xml version="1.0" encoding="U7</pre></pre>	TF-8"?>		
	i.org/ngn/params/xml/simservs/x	cap"	
	w.w3.org/2001/XMLSchema-ins		
<communication-waiting activ<="" p=""></communication-waiting>	•		

HTTP PUT HTTP 200 OK PUT	→		
		T	,
TSS	TP	CW reference	Selection expression
CW/int	CW_N03_002	4.5.1/[1]	PICS 4.1/2 AND

XCAP server

CW/int	CW_N03_002	4.5.1/[1]	PICS 4.1/2 AND	
			NOT PICS 4.3/6	
Test purpose				
Communication Waiting can successful SIP based activated.				
Ensure that Communication Waiting can be activated by the user, the contents of the Request-URI in a SIP INVITE				
request is used to convey the configuration code to the Application Server that hosts the supplementary service.				
Preconditions: Configuration of simulation services via CW Application Server is applicable				
SIP header values:				

INVITE: sip:<service code>;phone-context=home1.net;user=dialstring SIP/2.0

Comments: Test System (Ut) **CW AS** INVITE 200 OK INVITE ACK BYE 200 OK BYE

Comments: Test System (Ut)

History

Document history			
V4.1.1	October 2015	Publication	